January 2021

Lazard Credit FI PC EUR

1338,94

International bonds and debt securities

Share Classes*

ISIN code

NAV € Net assets (€ million): Total net assets (€ million):

PC EUR unit FR0011844034 1 380,79 221,87

* Not all share classes of the relevant sub-fund are registered for marketing in Germany and Austria

MANAGEMENT

■ INVESTMENT POLICY

The management objective aims to achieve, on a minimum investment horizon of 3 years, a performance net of fees of ICE BoFAML Euro Financial Index in Euros for PVC EUR, PVD EUR, RVC EUR, RVD EUR, PC EUR, PD EUR, TC EUR units, ICE BofAML Euro Financial in Franc Swiss 100% hedged for PC H-CHF unit and ICE BofAML Euro Financial 100% hedged in Dollar US for PC H-USD unit. To attain this objective, the strategy will rely on an active management of the portfolio mainly invested in subordinated securities (this type of debt is more risky than Senior Unsecured or Securitized debts), or any securities, not considered as common stocks, issued by European financial institutions. The investment process combine both a Top-down approach (strategic and geographical allocation approach which takes into consideration the macro and sectorial environments) and a Bottom-up approach (stock-picking based on fundamental analysis of the issuer and its securities) and then integrating the regulatory environment in which this asset class evolves. The modified duration will be managed in a 0 to 8 range. The UCIT will only invest into debts or securities issued by companies incorporated in an OECD country and/or in issues or securities listed on a stock exchange of those countries. The UCIT only invests in securities negotiated in Euro, dollar and sterling.

■ FUND MANAGER'S COMMENT - François Lavier - Alexis Lautrette

The net asset value of Lazard Credit Fi rose by +0,1% over the month.

Spreads on financial debt presented a mixed picture. Tier 2 bonds widened by +4 bps to 184 bps and Senior debts widened by +4 bps to 73 bps according to JP Morgan's SUSI indices. AT1s in OAS tightened by 0 bps to 370 bps according to Bloomberg Barclays Global Index.

The German government bond yield curve steepened during the month, with the 10-year yield up +5 bps to -0.5%, the 5-year yieldup +1 bps to -0.7%, while the 2-year yield down -2 bps to -0.7%.

For 2021, Lazard Credit Fi posted a net performance of +0,1% vs +0,0% for the JP Morgan SUSI Lower Tier 2 and +0,1% for the Barclays Global Contingent Capital € Hedged Index. Lazard Credit Fi has a 260-day volatility of 8,2% vs 6,0% for the SUSI Lower Tier 2 and 16,2% for the Barclays Global Contingent Capital € Hedged Index.

A month of status quo for central banks, no new announcements (as expected) and a probably "cautiously optimistic" speech for both the ECB and the Fed, the two institutions have in any case indicated that it was far too early to discuss any withdrawal of monetary support measures.

The ECB has finalized its guidelines on bank consolidation, which confirms the regulator's positive view on M&A: no automatic increase in required capital (Pillar 2) for an entity that would become larger and possibility to count the Badwill generated on acquisition as capital (but not to pay dividends).

The EBA has published its risk dashboard for Q3 2020, which shows the sharp decrease in loans under moratorium (-27% Q2 vs Q3), and among the 350bn of moratorium that expired only 2.6% are classified as NPL. Regarding loans guaranteed by the states, they increased from 185bn to 289bn, with an average guaranteed level of 70%.

The political noise in Italy after Matteo Renzi's departure from the coalition and the (technical) resignation of Prime Minister Conte have so far had little impact on the markets, the probability of new elections remaining very low (little appetite of the current majority and technical difficulties between the health situation and the "white semester" pre-presidential election).

Also in Italy, former UBS banker Andrea Orcel will succeed Jean-Pierre Mustier as head of Unicredit. The latter will undoubtedly be busy with the Monte dei Paschi case, in which the Italian state continues to do everything possible to be able to sell its stake. The latest rumors evoke the takeover by the public entity Amco of up to 20 billion NPLs of Unicredit's balance sheet, as well as the deconsolidation of $\in 10$ billion of legal risks linked to Monte dei Paschi through a dedicated structure, supported by a group of private investors as well as by the insurer SACE.

Moreover, Monte dei Paschi gives some elements of the "Capital Plan" which will be presented to the ECB: the bank's priority is to find a structural solution such as a merger with a short-term "leading" partner. If this kind of solution cannot be considered, then the plan foresees a capital increase of \in 2.5 billion in the third quarter.

The first results for the Spanish banks BBVA, Bankinter, Caixabank and Bankia (the last two forming a single entity) are better than expected thanks to lower-than-expected provisions.

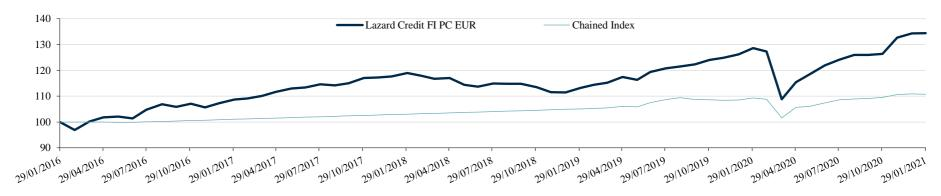
The primary was calm for January, we had on AT1 Standard Chartered, Abanca, banco BPM or EFG and on Tier 2 Deutsche Bank (placed under a positive outlook by Fitch!), BNP and La Banque Postale.

The primary market, excluding covered bonds, totaled 33 bn \in in gross issuance according to Barclays, with net bank issuance totaling +8 bn \in over the months. Since the beginning of the year, gross issuance has represented 33 bn \in and net issuance +8 bn \in .

In Lazard Credit Fi, the most important contributors to the performance have been banks Tier 2 with +0.1%. By country, the most important contributions came from Spain (+0.05%), UK (-0.04%), Italy (-0.05%). By issuer, UniCredit SpA with -0.05% is the most important contributor.

PERFORMANCE

■ HISTORICAL PERFORMANCE



Past performance indications is not a guarantee of current or future performance. The return may increase or decrease as a result of currency fluctuations

The tax treatment depends on the indivividual circumstances of each investor and may be subject to change in the future

PERFORMANCE

Modified duration

Annualized performance*	2020	2019	2018	2017	2016
Lazard Credit Fi. PC EUR	6,46%	13,25%	-5,29%	9,60%	5,28%
Chained Index***	2,22%	3,40%	1,99%	1,99%	0,85%

Cumulative performance*	Month	YTD	1 year	3 years	5 ans
Lazard Credit Fi. PC EUR	0,06%	0,06%	4,51%	12,94%	34,42%
Chained Index***	-0,16%	-0,16%	1,26%	7,44%	10,72%

* The performance quoted represents past performance. Past performance does not guarantee future results.

The performance less than one year is given for illustrative purposes.

*** Since April 1st, ICE BofAML Euro Financial Index, from June 30, 2016 to March 29, 2019 Eonia Capi +2,70% before Eonia Capi.

Yield to maturity (Without hedging costs)	3,6%
Yield to call (Without hedging costs)	2,8%
Yield to call (With hedging costs)	2,7%
Yield to Worst	2,7%

Spread duration	4,0
Average rating (issuer) ¹	BBB
Average rating (issues) ¹	ВВ
Average rating for each security	
Spread vs Govt.	302

SCALE	E RISK	**				
- 0	2	3 (4 5	6	7	+

**Risk scale calculated from the volatility of the UCITS over a period of 5 years (see detail on the back).

on the back).

Risk 1 does not mean a risk-free investment. This indicator may change over time

■ RISK RATIOS

		1 year	3 years
Volatility			
L	azard Credit Fi. PC EUR	14,22%	8,58%
	Chained Index***	6,76%	3,96%
Tracking error		7,96%	5,25%
Information ratio		0,41	0,31

Ratios calculated on a weekly basis over 1 year and monthly over three years

Gross currency exposure: 70% EUR / 16% USD / 13% GBP / 1% Others

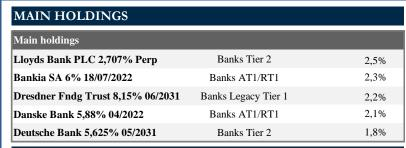
Net currency exposure: 95% EUR / 5% USD

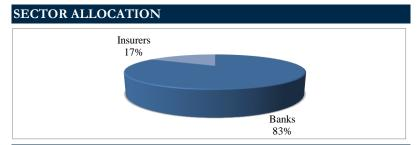
Estimates on yields in different currencies, spreads or sensitivities are based on the best judgment from Lazard Freres Gestion for all the securities included into the portfolio at the mentioned date. LFG does not provide any guarantee on its accuracy or on the methodology used."



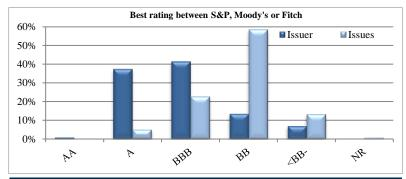
January 2021

Lazard Credit FI PC EUR

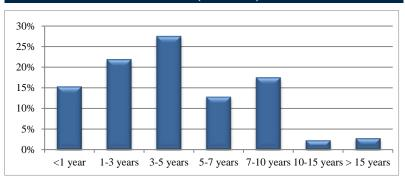




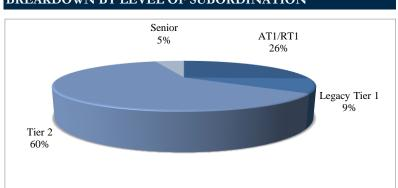
RATING ALLOCATION



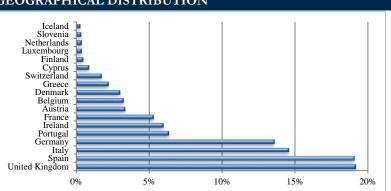
BREAKDOWN BY MATURITY (AT CALL)



BREAKDOWN BY LEVEL OF SUBORDINATION



GEOGRAPHICAL DISTRIBUTION



FUND DETAILS

Investment horizon

■ Modified duration

■ Valuation



CACEIS Bank Management fees

PC EUR unit: maximum of 0,7% inclusive of taxes

Lazard Frères Gestion SAS **■** Fund administration

Caceis FA

■ Bloomberg Code		■ Taxation	Capitalization		
	LAZOCFI FP			■ Subscription fees	maximum of 4% inclusive of taxes
		■ Inception date	14/04/2014	■ Redemption fees	
					else units: none

Legal form **FCP ■** Subscription terms

Each business day by 12 am **Performance fees: ■ UCITS-Compliant** Yes Settlement and value date: International bonds ■ AMF classification Subscription: J (date of the NAV) + 2 business Currency Euro Redemption: J + 2 business days

> 3 years

Daily

0 to 8

PVC EUR, RVC EUR, RVD EUR and PVD units: 30% of the outperformance in excess of ICE BofAML Euro Financial Index,

expressed in Euro +75bps. These fees will be limited to 2% PC EUR, PD EUR, TC EUR, PC H-USD and PC H-CHF units: none

** Risk scale: calculated from the historic volatility of the UCITS over a period of 5 years, If the fund is not 5 years old of history, the level of risk is calculated from the target volatility of the strategy. The ma company saves itself the posibility of adjusting the level of risk calculated according to the specific risk of the fund. This risk scale supplied as a rough guide and may be modified without advance notice

For more information, please check our prospectus on www.lazardfreresgestion.fr $\,$

■ Total expense ratio and transaction fees

Contacts: Subscription/Redemption CACEIS Bank +33 1.57.78.14.14

Additional and data information: Commercial service +33 1.44.13.01.79

Publication of NAVs: www.lazardfreresgestion.fr

This promotional document is provided for the information of unitholders or shareholders in accordance with applicable regulations and does not constitute investment advice, an invitation or an offer to subscribe for financial instruments Investors who are considering subscribing must first carefully read the prospectus. Please consider a fund's investment objectives, risks, charges, and expenses carefully before investing. Read the prospectus or summary prospectus carefully before you invest. The prospectus and summary prospectus contain investment objectives, risks, charges, expenses, and other information about the Portfolio(s) and The

For investors in the United Kingdom: this document has been issued and approved in the United Kingdom by Lazard Asset Management Limited, 50 Stratton Street, London W1J 8LL. Incorporated in England and Wales, registered number 525667. Lazard Asset Management Limited is authorised and regulated by the Financial Conduct Authority. For Italian investors, fund Paying Agents are Société Générale Securities Services, Via Benigno Crespi, 19, 20159 Milano, and BNP Paribas Securities Services, Piazza Lina Bo Bardi, 3, 20124 Milano.



Lazard Credit FI PC EUR

United Kingdom, Finland, Ireland, Denmark, Norway and Sweden: The information is approved, on behalf of Lazard Fund Managers (Ireland) Limited, by Lazard Asset Management Limited, 50 Stratton Street, London W1J 8LL. Incorporated in England and Wales, registered number 525667. Lazard Asset Management Limited is authorised and regulated by the Financial Conduct Authority.

Germany and Austria: Lazard Asset Management (Deutschland) GmbH, Neue Mainzer Strasse 75, 60311 Frankfurt am Main is authorized and regulated in Germany by the BaFin. The Paying Agent in Germany is Landesbank Baden-Württemberg, Am Hauptbahnhof 2, 70173 Stuttgart, the Paying Agent in Austria is UniCredit Bank Austria AG, Rothschildplatz 1, 1020 Vienna.

Belgium and Luxembourg: This information is provided by the Belgian Branch of Lazard Fund Managers Ireland Limited, at Blue Tower Louise, Avenue Louise 326, Brussels, 1050 Belgium. The Paying Agent and the Representative in Belgium for the registration and the receipt of requests for issuance or repurchase of units or for switching sub-funds is Societe Generale Private Banking NV, Kortrijksesteenweg 302, 9000 Gent, Belgium.

France: Any person requiring information in relation to the Fund mentioned in this document is required to consult the KIID which is available on request from Lazard Frères Gestion SAS. The information contained in this document has not been independently verified or audited by the statutory auditors of the UCITS(s) concerned

Italy: This information is provided by the Italian branch of Lazard Asset Management (Deutschland) GmbH. Lazard Asset Management (Deutschland) GmbH Milano Office, Via Dell'Orso 2 - 20121 Milan is authorized and regulated in Germany by the BaFin. Not all share classes of the relevant sub-fund are registered for marketing in Italy and target institutional investors only. Subscriptions may only be based on the current prospectus.

Netherlands: This information is provided by the Dutch Branch of Lazard Fund Managers (Ireland) Limited, which is registered in the Dutch register held with the Dutch Authority for the Financial Markets (Autoriteit Financiële Markten).

Spain and Portugal: This information is provided by the Spanish Branch of Lazard Fund Managers Ireland Limited, at Paseo de la Castellana 140, Piso 100, Letra E, 28046 Madrid and registered with the National Securities Market Commission (Comisión Nacional del Mercado de Valores or CNMV) under registration number 18. The [Fund Name] is a Foreign Collective Investment Scheme registered with the CNMV under registration number 18.

Andorra: For Andorran licensed financial entities only. This information is provided by the Spanish Branch of Lazard Fund Managers Ireland Limited, at Paseo de la Castellana 140, Piso 100, Letra E, 28046 Madrid and registered with the National Securities Market Commission (Comisión Nacional del Mercado de Valores or CNMV) under registration number 18. This information is approved by Lazard Asset Management Limited (LAML). LAML and the Fund are not regulated or authorised by or registered in the official registers of the Andorran regulator (AFA) and thus the Shares of the Fund may not be offered or sold in Andorra through active marketing activities. Any orders transmitted by an Andorran licensed financial entity for the acquisition of Shares of the Fund and/or any marketing materials related to the Fund are provided in response to an unsolicited approach from the investor.

Switzerland: This is an advertising document. The state of the origin of the fund is France. In Switzerland, the representative is ACOLIN Fund Services AG, Leutschenbachstrasse 50, CH-8050 Zurich, whilst the paying agent is Banque Cantonale de Genève, 17, quai de l'Ile, CH-1204 Geneva. The prospectus, the key information documents or the key investor information documents, the fund regulation (for a FCP) or the articles of association (for a SICAV) as well as the annual and semi-annual reports may be obtained free of charge from the representative. Past performance is no indication of current or future performance. The performance data do not take account of the commissions and costs incurred on the issue and redemption of units.

Singapore: Issued by Lazard Asset Management (Singapore) Pte. Ltd., 1 Raffles Place, #25-01 One Raffles Place Tower 1, Singapore 048616. Company Registration Number 201135005W. Lazard Asset Management (Singapore) Pte. Ltd. provides services only to "institutional investors" or "accredited investors" as defined under the Securities and Futures Act, Chapter 289 of Singapore.