

## **NORDEN**

#### -/International equities 09 / 2017

Total net assets

NAV

1161,88M€ 204,68 €

Inception date (unit) **ISIN Code** 

2 janv. 1995 FR0000299356

**MORNINGSTAR OVERALL** 







**VERNORD** 

Country of registration

#### MANAGER(S)



#### **INVESTMENT POLICY**

The Norden portfolio has been managed by Lazard Frères Gestion since May 31st 2002. It was created in 1995 by the Vernes bank. Norden is the only French fund invested in companies of four Scandinavian countries: Sweden, Finland, Denmark and Norway. The portfolio doesn't have any benchmark, though over the recommended investment period the portfolio's returns are comparable with the MSCI Nordic index.

#### **FUND MANAGERS COMMENT**

European markets rose in September. The month was buoyed by some favorable macroeconomic news, such as the confirmation of GDP growth in Europe at an annualized rate of more than 2%, and the announcement of an extensive tax reduction plan in the United States. In that context, the Nordic stock markets ended the month with a rise but were weaker than the European markets. The fund outperformed the index, benefiting from the strength in Autoliv (Automotive equipment, Sweden), Astra Zeneca (Pharma, Sweden/UK), Volvo (Machinery & commercial vehicles, Sweden) and Saab (Aerospace-Defense, Sweden). It suffered though from the weakness in Ahlsell (Distributor of installation products, Sweden), Pandora (Jewelry, Denmark) and Opera (Technology, Norway). Over the course of the month, we have sold our shares in Nordea (Bank, Sweden) and Ericsson (Technology, Sweden), and we have built a new position in Gjensidige (Insurance, Norway).

#### RISK SCALE\*

















#### **BENCHMARK INDEX**

MSCI NORDIC COUNTRIES Net Return EUR

EURO

Daily

No restriction

Lazard Frères Gestion SAS

On next NAV for orders placed

Lazard Frères Banque **Lazard Frères Gestion SAS** 

02/01/95 02/01/95

### **FEATURES**

Legal Form SICAV Legal Domicile France UCITS Yes International equities

**AMF Classification** 

Eligibility to PEA (personal Yes

equity savings plan) Currency

Subscribers concerned Inception date Date of share's first NAV

calculation Management company

Custodian Valuation agent

Frequency of NAV calculation

Order execution

before 11:30 a.m Subscription D (NAV date) + 1 Subscritption terms business day

D (NAV date) + 3 business day Settlement of redemptions

Share decimalisation Yes Minimum investment 1 share Subscription fees 4% max Redemption fees 0% 2,00% Management fees Outperformance fees Nil 2.69% **Current expenses** 

### **CHANGE IN NET ASSET VALUE (NAV)**



Past performance is not a guarantee of current or future performance and increases at the end of the recommended investment period.

#### HISTORICAL PERFORMANCES

Cummulative				<u>A</u>	Annualized		
	1 Month	2017	1 Year	3 Years	5 Years	3 Years	5 Years
Fund	2,97%	8,51%	10,51%	27,66%	61,76%	8,48%	10,10%
Benchmark index	2,42%	13,51%	16,94%	23,42%	67,76%	7,26%	10,90%
Difference	0,55%	-4,99%	-6,43%	4,25%	-6,00%	1,22%	-0,80%

#### ANNUAL PERFORMANCE

	Fund	Benchmark index
2016	0,14%	-1,06%
2015	16,09%	13,04%
2014	9,00%	7,93%
2013	15,45%	19,81%
2012	18,77%	19,86%

#### **RISK RATIOS\***

110111111100					
	1 Year	3 Years			
Volatility					
Fund	10,56%	15,21%			
Benchmark index	11,15%	16,65%			
Tracking Error	3,21%	3,77%			
Information ratio	-2,01	0,30			
Sharpe ratio	1,03	0,59			
Alpha	-4,14	1,79			
Beta	0,91	0,89			

<sup>\*</sup> Ratios calculated on a weekly basis

#### **MAIN HOLDINGS**

Holdings	Country	Sector	Weight	
			Fund	Index
HENNES & MAURITZ AB (H&M) -B-	Sweden	Retail	3,8%	2,6%
ISS A/S	Denmark	Industrial Goods & Services	3,1%	0,7%
VOLVO AB -B-	Sweden	Industrial Goods & Services	3,1%	3,2%
DANSKE BANK AS	Denmark	Banks	3,1%	3,2%
SKF AB -B-	Sweden	Industrial Goods & Services	3,1%	0,9%
SAMPO PLC -A-	Finland	Insurance	3,0%	2,5%
SKANDINAVISK.ENSKILD A-	Sweden	Banks	3,0%	2,1%
NOKIA OYJ	Finland	Technology	3,0%	3,8%
ELECTROLUX AB -B-	Sweden	Personal & Household Goods	3,0%	0,9%
NOVO-NORDISK A/S -B- (DIV)	Denmark	Health Care	3,0%	9,5%
		Total	31,2%	29,5%

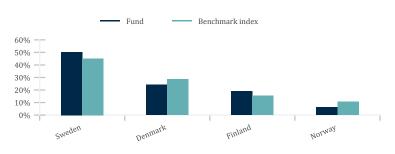
Positions sold

AUTOLIV (SWEDISH DEPOSIT.REC.)

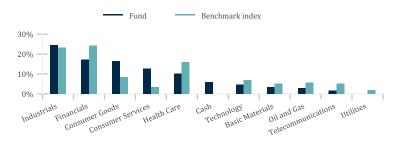
VESTAS WIND SYSTEMS A/S

NORDEA BANK AB

#### **GEOGRAPHICAL DISTRIBUTION**



#### SECTOR ALLOCATION



#### MAIN TRANSACTIONS

**New positions** 

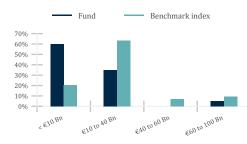
GIENSIDIGE FORSIKRING ASA

KONECRANES OYJ -A-

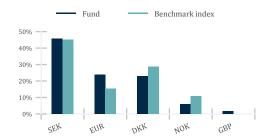
COLOPLAST A/S -B-

	ERICSSON -B-			
Positions increased	Positions reduced			
SAMPO PLC -A-	TGS-NOPEC GEOPHYSICAL			

## BREAKDOWN BY CAPITALISATION



#### **BREAKDOWN BY CURRENCY**



# OVER- AND UNDEREXPOSURE TO THE BENCHMARK INDEX

Overexposures		Underexposures		
AUTOLIV (SWEDISH DEPOSIT.REC.)	3,0%	NOVO-NORDISK A/S -B- (DIV)	-6,7%	
нинтамакі оуј	2,9%	NORDEA BANK AB	-3,9%	
KONECRANES OYJ -A-	2,9%	ATLAS COPCO AB -A-	-2,5%	
ISS A/S	2,3%	ASSA ABLOY AB -B-	-2,4%	

#### RELATIVE CONTRIBUTORS TO PERFORMANCE

First positive contributors			First negative co	ontributors	
	Absolute perf.	Relative contribution (bp)		Absolute perf.	Relative contribution (bp)
AUTOLIV (SWEDISH DEPOSIT.REC.)	14,9%	37	PANDORA A/S	-6,4%	-16
ASTRAZENECA PLC	13,8%	19	ELECTROLUX AB -B-	-4,6%	-15
TGS-NOPEC GEOPHYSICAL COMPANY	11,8%	16	ATLAS COPCO AB -A-	9,4%	-14
	Total	72		Total	-45

#### CONTACTS AND ADDITIONAL INFORMATION

Subscription/redemption Middle Office 01 44 13 08 30 (fax 01 44 13 08 30) Additional Information: Laura Montesano +33 1 44 13 01 79  $Publications\ of\ NAVs:$ 

www.lazardfreresgestion.fr

Please consider a fund's investment objectives, risks, charges, and expenses carefully before investing. Read the prospectus or summary prospectus carefully before you invest. The prospectus contain investment objectives, risks, charges, expenses, and other information about the Portfolio(s) and The Lazard Frères Gestion Funds that may not be detailed in this document. Distributed by Lazard Frères Gestion.

"The prospectus for Switzerland, the KIID, the articles of incorporation, the annual and semi-annual reports, as well as the list of the buying and selling transactions can be obtained free of charge from the representative of the Fund in Switzerland, ACOLIN Fund Services AG, Affolternstrasse 56, 8050 Zürich, Switzerland. The paying agent is Banque Cantonale de Genève, 17 Quai de l'Ile, 1204 Geneva, Switzerland."