LAZARD ALPHA EURO 10/2020 Classe T/Eurozone equities								
Total net assets NAV	387,54M€ 225,18 €	Inception date (unit)31 janv. 2018ISIN CodeFR0013305976Bloomberg Code						
Country of registration MANAGER(S)								

FUND MANAGERS COMMENT

Sadly, new restrictive measures had to be implemented almost everywhere in Europe, even to the point of a virtually total lockdown, as was the case in France with some other countries following suit. The resumption of the epidemic in the United States was also a source of concern for the markets, but it was the prospect of the election of poll favourite Joe Biden that dominated the behaviour of the US bond market, where yields tightened, while in Europe the Bund yield fell from -0,52% to -0,62%. The Euro Stoxx fell by 5,73%, while the fund was slightly more resilient with a decline of 5,28% (I Unit). It was hurt by its positions in industrial goods and consumer goods, with declines by JDE Peets and Danone in particular, as well as by the poor performances of Atos and Bayer over the month. That said, it benefited from a degree of sector rotation with banks, automotive and media outperforming. More specifically, Publicis, Orange, Banco Santander and ArcelorMittal made a positive contribution.

RISK SCALE*

2345



BENCHMARK INDEX

Eurostoxx Net Return EUR

FEATURES

Legal Form	SICAV
Legal Domicile	France
UCITS	Yes
AMF Classification	Eurozone equities
Eligibility to PEA (personal equity savings plan)	Yes
Currency	EURO
Subscribers concerned	
Inception date	11/05/2005
Date of share's first NAV calculation	31/01/2018
Management company	Lazard Frères Gestion SAS
Custodian	Lazard Frères Banque
Fund administration	CACEIS Fund Admin
Frequency of NAV calculation	Daily
Order execution	On next NAV for orders placed before 11:00 a.m
Subscritption terms	D (NAV date) + 2 business day
Settlement of redemptions	D (NAV date) + 2 business day
Share decimalisation	Yes
	No
Minimum investment	1 share
Subscription fees	0% max
Redemption fees	0% max
Management fees	1,00%
Performance fees	15% of the performance over the benchmark
Current expenses	1,32%

CHANGE IN NET ASSET VALUE (NAV)



Past performance is not a guarantee of current or future performance and increases at the end of the recommended investment period.

HISTORICAL PERFORMANCE

Cumulative	ulative					
	1 Month	2020	1 Year	Inception		
Fund	-5,28%	-23,01%	-19,68%	-24,19%		
Benchmark index	-5,73%	-16,05%	-12,65%	-10,52%		
Difference	0,45%	-6,96%	-7,02%	-13,67%		

PERFORMANCE BY CALENDAR YEAR							
Fund Benchmark index							
2019	23,35%	26,11%					
TRAILING 1Y PERFORMANCE							
2020 10 31	-19,68%	-12,65%					
2019 10 31	8,47%	12,98%					

RISK RATIOS**

	1 Year
Volatility	
Fund	36,33%
Benchmark index	32,80%
Tracking Error	6,23%
Information ratio	-1,13
Sharpe ratio	-0,53
Alpha	-6,20
Beta	1,10

**Ratios calculated on a weekly basis

*Risk scale : Derived from the historic volatility of the fund over a period of 5 years. The management company reserves the right to adjust the level of risk calculated according to the specific risk of the fund. This risk scale is supplied as a rough guide and may be modified without advance notice.Risk 1 does not mean a risk-free investment. This indicator may change over time.

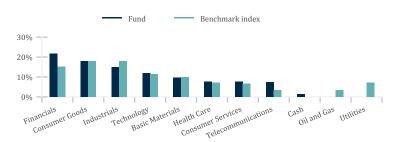
MAIN HOLDINGS

Holdings	Country	Sector	Weigh	Weight		
			Fund	Index		
ORANGE	France	Telecommunications	2,9%	0,5%		
ASML HLDG	Netherlands	Technology	2,7%	3,5%		
UNILEVER NV (CERT. OF SHS)	Netherlands	Consumer Products & Services	2,6%	1,7%		
MICHELIN	France	Automobiles & Parts	2,6%	0,4%		
PEUGEOT	France	Automobiles & Parts	2,6%	0,2%		
MERCK	Germany	Health Care	2,6%	0,4%		
SAINT GOBAIN	France	Construction & Materials	2,6%	0,5%		
CARREFOUR	France	Retail	2,6%	0,2%		
BMW	Germany	Automobiles & Parts	2,6%	0,5%		
DASSAULT SYSTEMS	France	Technology	2,6%	0,5%		
		Total	26,4%	8,5%		

GEOGRAPHICAL BREAKDOWN



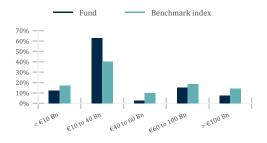
SECTOR BREAKDOWN



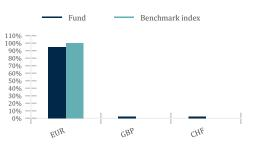
MAIN TRANSACTIONS

New positions Positions sold

CAPITALIZATION BREAKDOWN







OVER- AND UNDEREXPOSURE TO THE BENCHMARK INDEX

RELATIVE CONTRIBUTORS TO PERFORMANCE

			First positive contributors			First negative contributors				
Overexposures		Underexposures			Absolute	Relative		Absolute		Relative
LAFARGEHOLCIM LTD	2,6%	LVMH MOET HENNESSY	-2,8%		perf.	contribution (bp)		I	perf.	contribution (bp)
	2,5%			PUBLICIS GRP	7,7%	32	BAYER		-24,3%	-21
ASTRAZENECA PLC	2,370	LINDE	-2,7%	ORANGE	8,4%	. 29	ATOS		-14,8%	-21
APERAM ORD SHS	2,5%	TOTAL	-1,8%	SAP	-31,1%	22	DANONE		-14,2%	-15
PEUGEOT	2,4%	L'OREAL	-1,8%		Tota	83			Total	-57

CONTACTS AND ADDITIONAL INFORMATION

Subscription/redemption CACEIS Bank / LFB 01.57.78.14.14 Additional Information & datas: Client servicing +33 1 44 13 01 79 Publications of NAVs:

www.lazardfreresgestion.fr

Please consider a fund's investment objectives, risks, charges, and expenses carefully before investing. Read the prospectus or summary prospectus carefully before you invest. The prospectus contain investment objectives, risks, charges, expenses, and other information about the Portfolio(s) and The Lazard Frères Gestion Funds that may not be detailed in this document. Distributed by Lazard Frères Gestion.

United Kingdom, Finland, Ireland, Denmark, Norway and Sweden: The information is approved, on behalf of Lazard Fund Managers (Ireland) Limited, by Lazard Asset Management Limited, 50 Stratton Street, London W1J 8LL. Incorporated in England and Wales, registered number 525667. Lazard Asset Management Limited is authorised and regulated by the Financial Conduct Authority.

Germany and Austria: Lazard Asset Management (Deutschland) GmbH, Neue Mainzer Strasse 75, 60311 Frankfurt am Main is authorized and regulated in Germany by the BaFin. The Paying Agent in Germany is Landesbank Baden-Württemberg, Am Hauptbahnhof 2, 70173 Stuttgart, the Paying Agent in Austria is UniCredit Bank Austria AG, Rothschildplatz 1, 1020 Vienna.

Belgium and Luxembourg: This information is provided by the Belgian Branch of Lazard Fund Managers Ireland Limited, at Blue Tower Louise, Avenue Louise 326, Brussels, 1050 Belgium. The Paying Agent and the Representative in Belgium for the registration and the receipt of requests for issuance or repurchase of units or for switching sub-funds is Societe Generale Private Banking NV, Kortrijksesteenweg 302, 9000 Gent, Belgium.

France: Any person requiring information in relation to the Fund mentioned in this document is required to consult the KIID which is available on request from Lazard Frères Gestion SAS. The information contained in this document has not been independently verified or audited by the statutory auditors of the UCITS(s) concerned

Italy: This information is provided by the Italian branch of Lazard Asset Management (Deutschland) GmbH. Lazard Asset Management (Deutschland) GmbH Milano Office, Via Dell'Orso 2 - 20121 Milan is authorized and regulated in Germany by the BaFin. Not all share classes of the relevant sub-fund are registered for marketing in Italy and target institutional investors only. Subscriptions may only be based on the current prospectus.

Netherlands: This information is provided by the Dutch Branch of Lazard Fund Managers (Ireland) Limited, which is registered in the Dutch register held with the Dutch Authority for the Financial Markets (Autoriteit Financiële Marketn).

Spain and Portugal: This information is provided by the Spanish Branch of Lazard Fund Managers Ireland Limited, at Paseo de la Castellana 140, Piso 100, Letra E, 28046 Madrid and registered with the National Securities Market Commission (Comisión Nacional del Mercado de Valores or CNMV) under registration number 18. The [Fund Name] is a Foreign Collective Investment Scheme registered with the CNMV under registration number 18.

Andorra: For Andorran licensed financial entities only. This information is provided by the Spanish Branch of Lazard Fund Managers Ireland Limited, at Paseo de la Castellana 140, Piso 100, Letra E, 28046 Madrid and registered with the National Securities Market Commission (Comisión Nacional del Mercado de Valores or CNMV) under registration number 18. This information is approved by Lazard Asset Management Limited (LAML). LAML and the Fund are not regulated or authorised by or registered in the official registers of the Andorran regulator (AFA) and thus the Shares of the Fund may not be offered or sold in Andorra through activities Any orders transmitted by an Andorran licensed financial entity for the acquisition of Shares of the Fund and/or any marketing materials related to the Fund are provided in response to an unsolicited approach from the investor.

Switzerland: The domicile of the Fund is Ireland and/or France, the representative in Switzerland is ACOLIN Fund Services AG, Leutschenbachstrasse 50, CH-8050 Zurich, whilst the paying agent is Banque Cantonale de Genève, 17, quai de l'Ile, CH-1204 Genva. Information is available from our website, the Swiss Representative or from www.fundinfo.com. The Prospectus, the Articles of Association (SICAV) or the Fund Regulations (FCP), the Key Investor Information Document (KIID) as well as the semi-annual and annual reports may be obtained free of charge at the registered office of the Swiss Representative. The performance data do not take account of the commissions and costs incurred on the issue and redemption of units. The current document is intended for information purposes only and shall not to be used as an offer to buy and/or sell shares.

LAZARD FRÈRES GESTION SAS au capital de 14 487 500 € – 352 213 599 RCS Paris – 25 rue de Courcelles 75008 Paris www.lazardfreresgestion.fr